LOW-FIDELITY WITH CONTRIBUTION OF THE PROPERTY OF THE PROPERTY

WIREFRAMES

Two-dimensional illustration of a page's interface

Visualization tool for presenting layout

The content, navigation, headers, footers etc.

Focuses on space allocation, prioritization of content, functionality and intended behaviours

WHY WE USE THEM

Minimal skill requirements

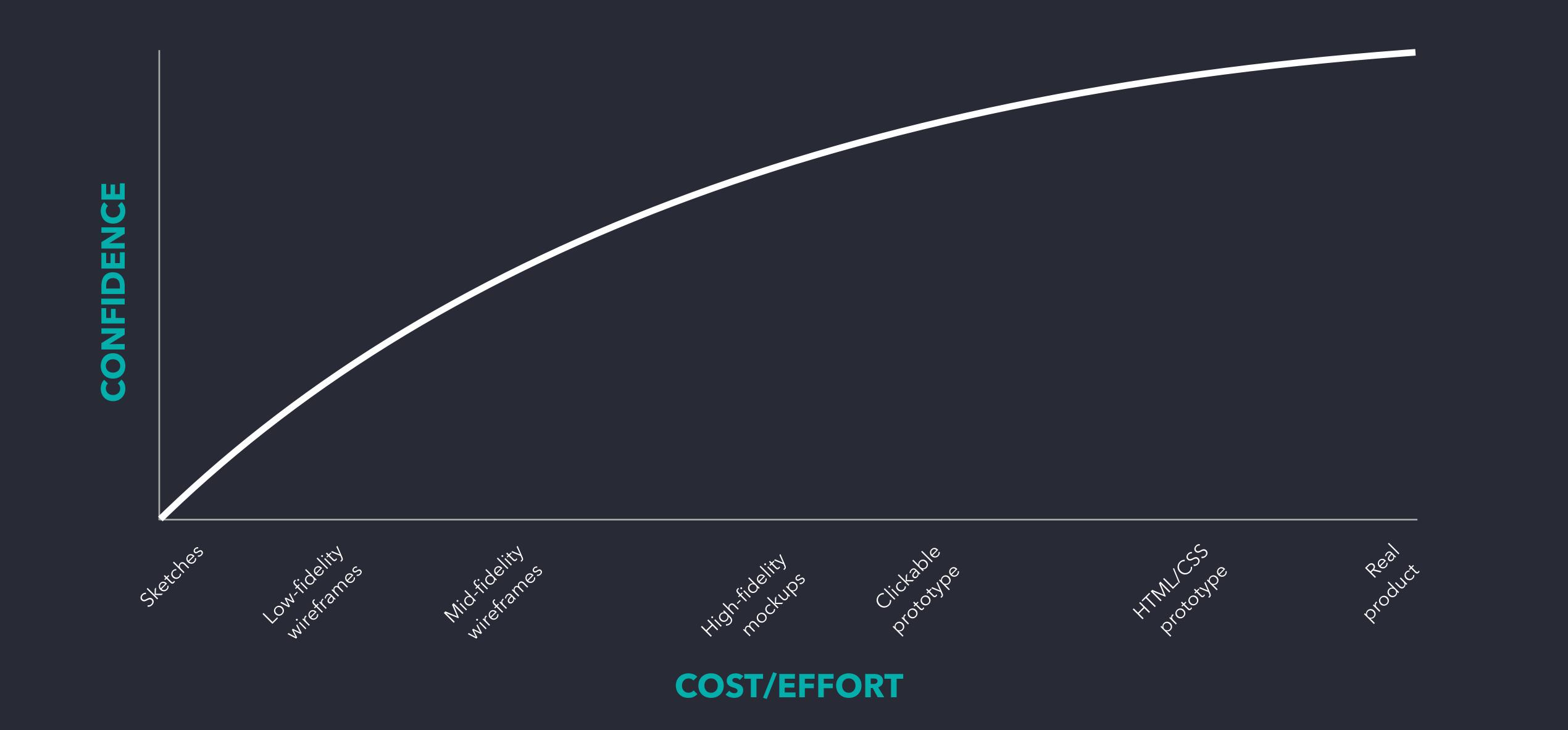
Allow for quick, iterative designs

Focus on how site works, information architecture, hierarchy, structure

Not "look and feel"

Gets early client buy-in

FIDELITY: COST-BENEFIT ANALYSIS



LOW-FIDELITY

Super fast and easy to produce Cheap

Pen and paper sketches

Not life size

Fit 4 to 5 screens per page

Show proportions of elements relative to each other

e.g. this heading is bigger than that heading, primary content block is twice as big as secondary content, etc.

Black and white only

Show as much detail as possible, while moving quickly

WHAT NOT TO INCLUDE

Measurements

Colour

Font styles

Imagery

(photos, illustrations and detailed icons)

Branding

COMMON ELEMENTS

(hand draw them)










BUTTON

INPUT

COMBINING ELEMENTS

(hand draw them)



HEADING ON IMAGE








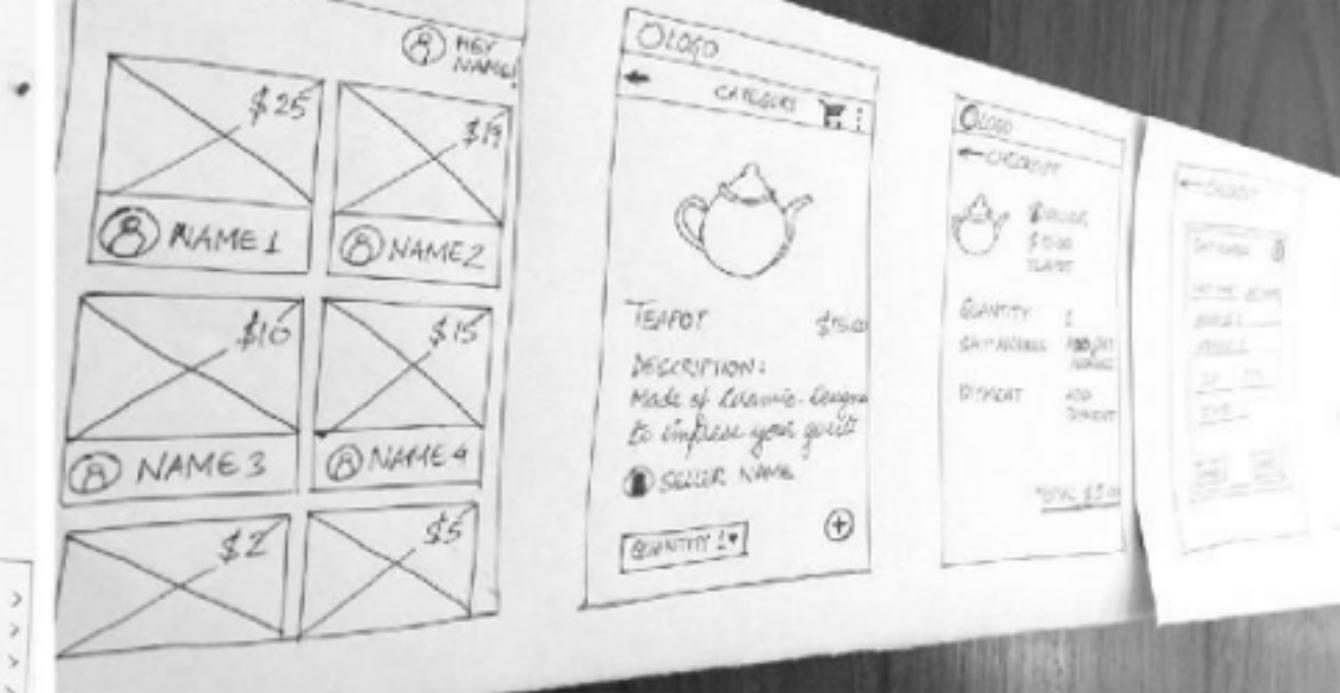
REPEAT BLOCKS




CARD









QUESTIONS?